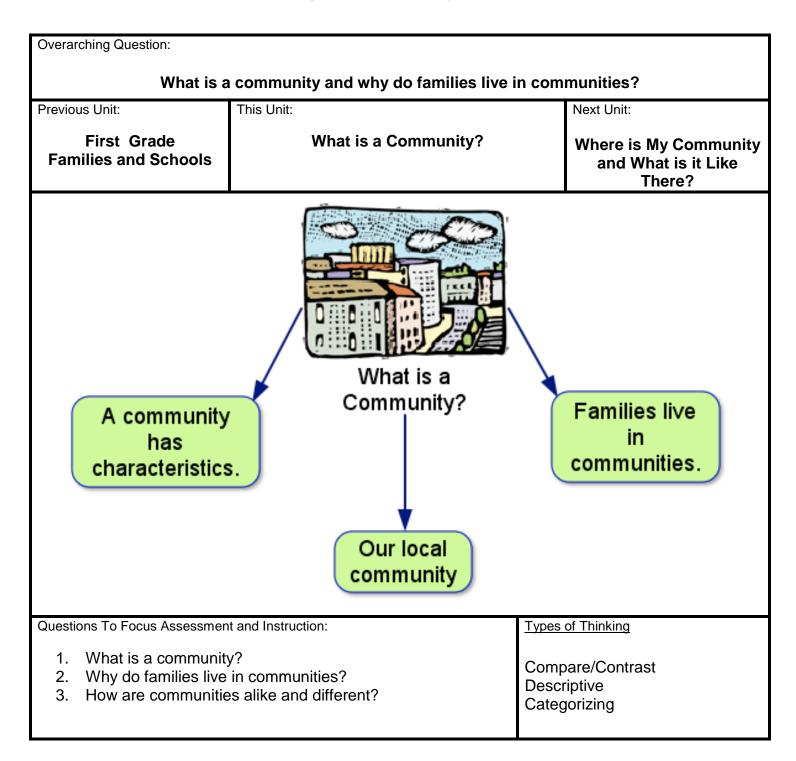
# Second Grade Social Studies



Unit 1: What is a Community?

Student Name:

#### **Big Picture Graphic**



# Questions for Students

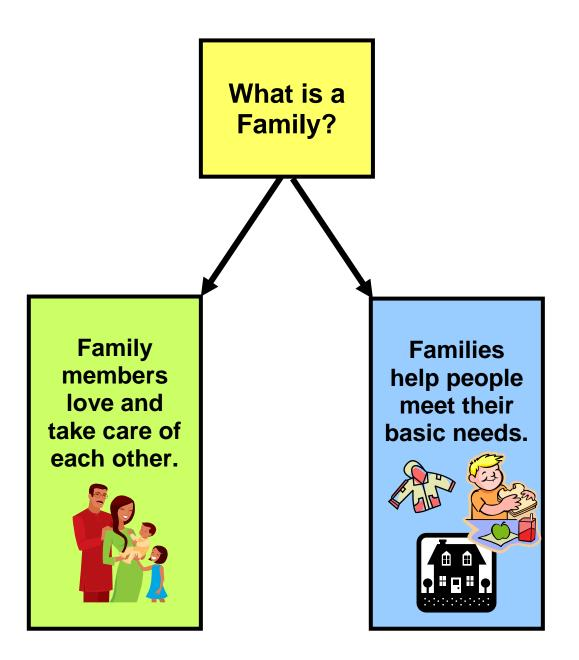
In this unit, we are going to be learning what a community is. Think about the focus questions:

- 1. What is a community?
- 2. Why do families live in communities?
- 3. How are communities alike and different?

Use the chart below to write or draw about these questions.

Things I Know	Questions I Have





#### Big Ideas of Lesson 1, Unit 1

- A family is made up of people who love and take care of each other.
- Families help people meet their basic needs.
- Basic needs are things all people need to live.
- Basic needs include food, clothing and shelter.
- Families go to places in their community to get things to meet their basic needs.

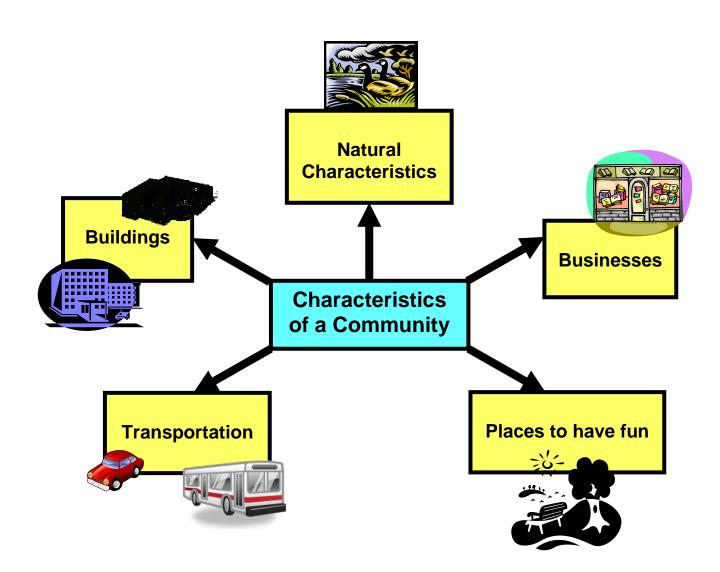
1 family	2 basic needs	
A group of people who love and take care of each other	Things people need to have to live.	
<i>Examples</i> : Families help people meet their basic needs.	<i>Example</i> : Food, clothing, and shelter are basic needs.	
3 shelter	4 community	
Another word for house	A place where people live, work and play together.	
<i>Examples</i> : Shelter is a basic need of people.	<b>Example:</b> Communities help families meet their basic needs.	

# Word Cards

# PLACES IN OUR COMMUNITY

Food	Clothing	Shelter	

#### Lesson 2 Graphic Organizer



#### Big Ideas of Lesson 2, Unit 1

- A community is a place where people live, work, and play together.
- Communities have many common characteristics.
- Some common characteristics include buildings, businesses, and transportation.
- Communities also have natural characteristics like trees, rivers, and animals.
- Communities have a location. This means you can find a community on a map.

#### Word Cards

#### Word Cards from previous lessons needed for this lesson:

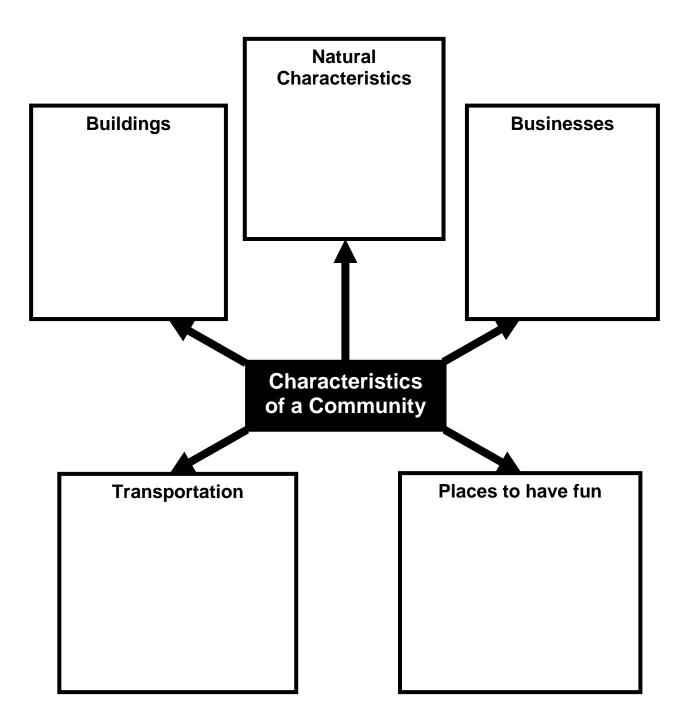
• Community – Word Card #4 from Lesson 1

5 characteristic	6 setting
a way to describe something	when and where a story takes place
<i>Example</i> : Communities have characteristics such as buildings and people.	<i>Example</i> : The setting of the story was a farm long ago.

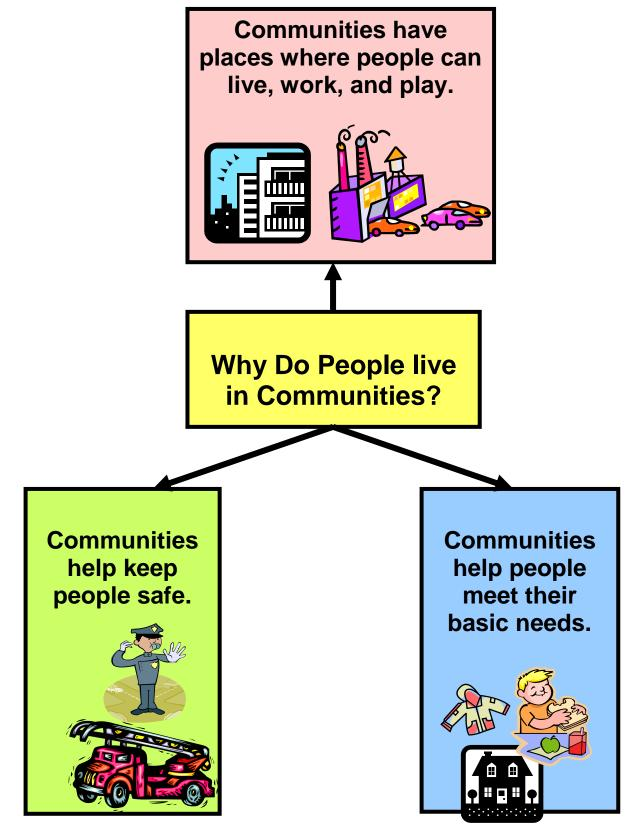
7       location         Where a place is found       Image: Comparison of the second of the se	<ul> <li>8 natural characteristics</li> <li>Things that were not made by humans.</li> <li>Examples: Tree and lakes are natural characteristics.</li> </ul>
9       transportation         different ways to move people and goods from one place to another       Image: Cars, trains and buses are part of transportation.	10         businesses         places where people sell         goods and services <b>Example:</b> Restaurants and grocery stores are businesses.
<ul> <li>11 human characteristics</li> <li>things that were made by humans</li> <li><i>Example</i>: Bridges, roads, and buildings are human characteristics.</li> </ul>	

# Learning About Communities from a Book Sample Chart

From Pictures	From Words
Example: Trains	Example: River
Example: Cars	Example: Buses



#### Lesson 3 Graphic Organizer



Michigan Citizenship Collaborative Curriculum Copyright © 2010-2014 by Oakland Schools

Page 11 of 25

#### Big Ideas of Lesson 3, Unit 1

- People live in communities because communities have places where people can live, work, and play.
- People live in communities because communities help people meet their basic needs.
- People live in communities because communities help keep them safe.
- Communities have a government. A government is made up of people who are chosen to make and carry out the rules for a community.
- One big job of a community government is to keep people safe.

# Word Cards

#### Word Cards from previous lessons needed for this lesson:

- Basic Needs Word Card #2 From Lesson 1
- Community Word Card #4 from Lesson 1

#### 12 government

A group of citizens chosen to make and carry out the rules for a community.



**Example:** A community government helps keep people safe.

# A Walk in Michelle's Community

Michelle went for a walk in her community. As she went down her street she saw Officer Clark

giving a speeding ticket to a driver. The driver had been going too fast in the neighborhood. She smiled at Officer Clark and went on.

fixing the traffic light. He waved down at her and she

At the corner she saw a man high above the street

Suddenly two fire trucks zoomed by Michelle on their way to a fire. She watched as the cars moved out of their way.

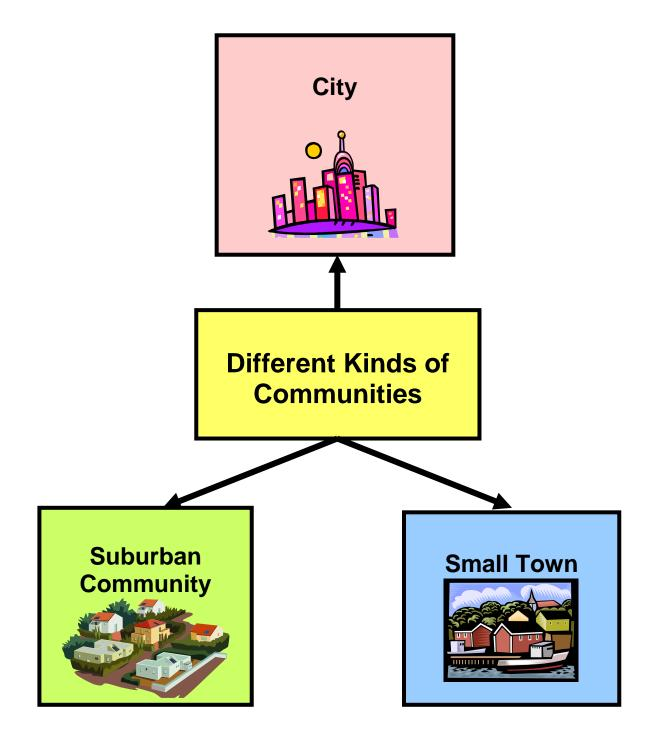
She came to the park and decided to take a rest there. She sat down on a bench. Two community workers were busy near her. One was sweeping up the glass from a broken bottle. The other was busy with a tool box fixing a broken swing. She watched them for awhile and then left for home. She stopped just once to buy an ice cream.







Lesson 4 Graphic Organizer



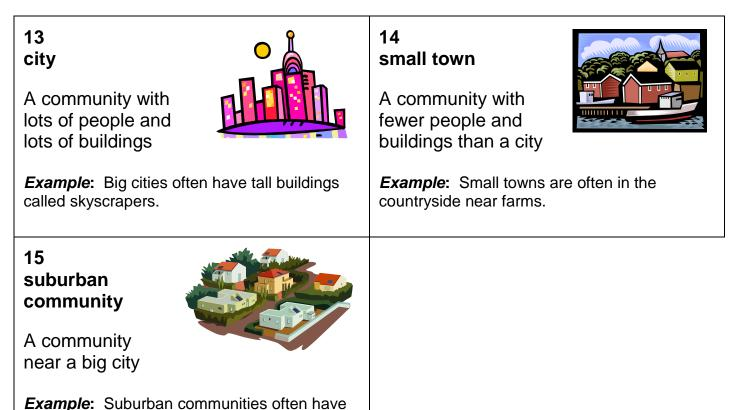
#### Big Ideas of Lesson 4, Unit 1

- Communities are alike in many ways.
- Communities are also different in many ways.
- Communities can be different sizes.
- Communities can be located in different places.
- A city, a suburban community, and a small town are different kinds of communities.

# Word Cards

#### Word Cards from previous lessons needed for this lesson:

- Community Word Card #4 from Lesson 1
- Natural Characteristics Word Card #8 from Lesson 2
- Human Characteristics Word Card #11 from Lesson 2



shopping malls.

# **Comparing Communities**







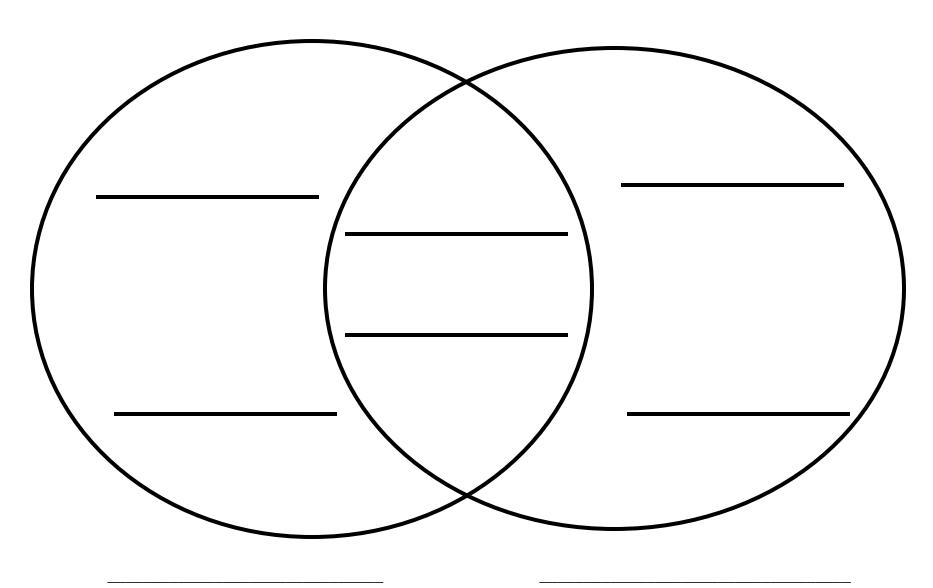
4



#### **Community Characteristics – Sample Chart for "Prairie Town"**

Natural Characteristics	Human Characteristics
Example: fields	Example: bridge

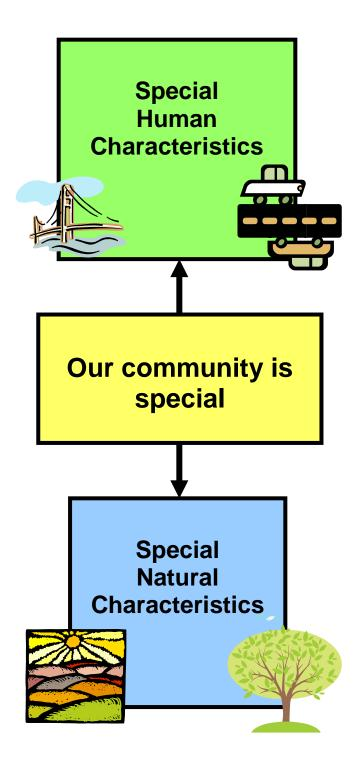




Michigan Citizenship Collaborative Curriculum Copyright © 2010-2014 by Oakland Schools

Page 18 of 25

#### Lesson 5 Graphic Organizer



#### Big Ideas of Lesson 5, Unit 1

- Our local community is special.
- Our local community has special human characteristics.
- Our local community has special natural characteristics.

# Word Cards

#### Word Cards from previous lessons needed for this lesson:

- Community Word Card #4 from Lesson 1
- Natural Characteristics Word Card #8 from Lesson 2
- Human Characteristics Word Card #11 from Lesson 2

# **Favorite Places**


own Foun S) Root Beer Stan

#### Aja Chicago, Illinois

My favorite place is the Crown Fountain in Millennium Park. It is located in downtown Chicago. This is where I go on hot summer days to keep cool. I love to play in the water and meet other kids.

Hannah Coldwater, Michigan

My favorite place is Allen's Root Beer Stand. The building is as orange as a pumpkin. What I like most is that the waitresses come to your car. They have the best root beer in the world.

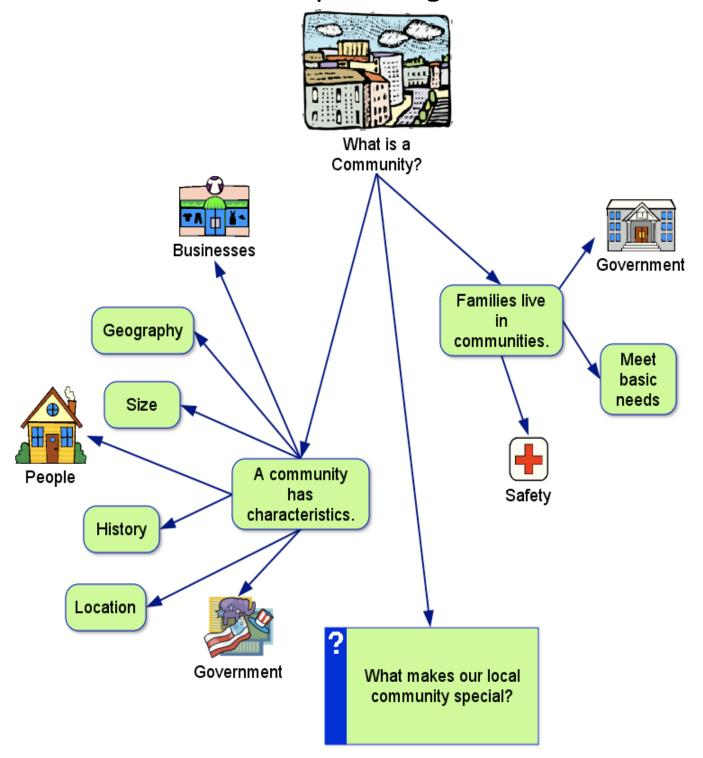


By Katrina, Grade 2 Saginaw, Michigan

My favorite place is the park. It has swings and monkey bars. I get to see my cousins and friends. I like to check the mailbox.

# Think of your community. What is your favorite place?

# Unit 1 Graphic Organizer



# **Unit 1 Vocabulary Words**

basic needs	4
businesses	8
characteristics	7
city	15
community	4
family	4
government	12
human characteristics	8
location	8
natural characteristics	8
setting	7
shelter	4
small town	15
suburban community	15
transportation	8

# Unit 1 Key Concepts

basic needs

community

#### family

#### government

human characteristics of place

location

physical characteristics of place

transportation